# The Annual Quality Assurance Report (AQAR) of the IQAC

All NAAC accredited institutions will submit an annual self-reviewed progress report to NAAC, through its IQAC. The report is to detail the tangible results achieved in key areas, specifically identified by the institutional IQAC at the beginning of the academic year. The AQAR will detail the results of the perspective plan worked out by the IQAC. (*Note: The AQAR period would be the Academic Year. For example, July 1, 2012 to June 30, 2013*)

Part	– A
------	-----

<b>1. Details of the Institution</b>	
1.1 Name of the Institution	Cooch Behar College
1.2 Address Line 1	2, Kalighat Road
Address Line 2	P. O. Cooch Behar
City/Town	Cooch Behar
State	West Bengal
Pin Code	736 101
Institution e-mail address	principal@coochbeharcollege.org.in
Contact Nos.	9832436849
Name of the Head of the Institutio	n: Dr. Pankaj Kumar Debnath
Tel. No. with STD Code:	03582-256798
Mobile:	9832436849

Dr. Dipankar Basu				
9474149607				
dipankarbasu1963@gmail.com				
1.3 NAAC Track ID (For ex. MHCOGN 18879)				
1.4 NAAC Executive Committee No. & Date:       EC/51/A & A/71 dated 31-12-2009         (For Example EC/32/A&A/143 dated 3-5-2004.       EC/51/A & A/71 dated 31-12-2009         This EC no. is available in the right corner- bottom of your institution's Accreditation Certificate)       EC/51/A & A/71 dated 31-12-2009				
principal@coochbeharcollege.org.in				

Web-link of the AQAR:

principal@coochbeharcollege.org.in

For ex. http://www.ladykeanecollege.edu.in/AQAR2012-13.doc

1.6 Accreditation Details

SI No	Cycle	Grade CGPA	CCDA	Year of	Validity
Sl. No.	Cycle		Accreditation	Period	
1	1 <sup>st</sup> Cycle	В	2.16	2009	5 YEAR
2	2 <sup>nd</sup> Cycle				
3	3 <sup>rd</sup> Cycle				
4	4 <sup>th</sup> Cycle				

1.7 Date of Establishment of IQAC:

DD/MM/YYYY

06-08-2010

**1.8 AQAR for the year** (for example 2010-11)

2012-13

1.9 Details of the previous year's AQAR submitted to NAAC after the latest Assessment and Accreditation by NAAC (*(for example AQAR 2010-11submitted to NAAC on 12-10-2011)* 

i. AQAR 17/11/2011	(DD/MM/YYYY)4			
ii. AQAR26/09/2012	(DD/MM/YYYY)			
iii. AQAR	(DD/MM/YYYY)			
iv. AQAR	(DD/MM/YYYY)			
1.10 Institutional Status				
University	State X Central X Deemed X Private X			
Affiliated College	Yes 🗸 No			
Constituent College	Yes No X			
Autonomous college of UGC	Yes No X			
Regulatory Agency approved Instit	tution Yes No $\checkmark$			
(eg. AICTE, BCI, MCI, PCI, NCI)				
Type of Institution Co-educatio	n 🗸 Men Women			
Urban	$\checkmark$ Rural Tribal			
Financial Status Grant-in-a	uid UGC 2(f) $$ UGC 12B $$			
Grant-in-aid	+ Self Financing Totally Self-financing			
1.11 Type of Faculty/Programme				
Arts $$ Science	$$ Commerce $$ Law $\square$ PEI (Phys Edu)			
TEI (Edu) Engineering Health Science Management $$				
Others (Specify)	Career Oriented Programme, Entry Level Coaching			
1.12 Name of the Affiliating Universit	ty (for the Colleges) University of North Bengal			

# 1.13 Special status conferred by Central/ State Government-- UGC/CSIR/DST/DBT/ICMR etc

Autonomy by State/Central Govt. / University	sity X		
University with Potential for Excellence	X	UGC-CPE	X
DST Star Scheme	X	UGC-CE	X
UGC-Special Assistance Programme	X	DST-FIST	X
UGC-Innovative PG programmes	X	Any other (Specify)	UGC Remedial and Entry Level
UGC-COP Programmes	$\checkmark$		Coaching
<b><u>2. IQAC Composition and Activiti</u></b>	les		
<ul><li>2.1 No. of Teachers</li><li>2.2 No. of Administrative/Technical staff</li></ul>	7		

2.2 No. of Administrative/Technical staff	3
2.3 No. of students	1
2.4 No. of Management representatives	2
2.5 No. of Alumni	1
2. 6 No. of any other stakeholder and	1
community representatives	
2.7 No. of Employers/ Industrialists	0
2.8 No. of other External Experts	0
2.9 Total No. of members	15
2.10 No. of IQAC meetings held	9

2.11 No. of meetings with various stakeholders: No. 8 Faculty 3
Non-Teaching Staff Students 3 Alumni 2 Others
2.12 Has IQAC received any funding from UGC during the year? Yes $\checkmark$ No $\checkmark$
If yes, mention the amount 0.00
2.13 Seminars and Conferences (only quality related)
(i) No. of Seminars/Conferences/ Workshops/Symposia organized by the IQAC
Total Nos.     0     International     0     National     0     State     0     Institution Level     0
(ii) Themes NA 2.14 Significant Activities and contributions made by IQAC
Organise seminars, inter-departmental lectures are made to the faculty and various programmes for the benefit of students and non-teaching staff are made as well by the IQAC.

### 2.15 Plan of Action by IQAC/Outcome

The plan of action chalked out by the IQAC in the beginning of the year towards quality enhancement and the outcome achieved by the end of the year \*

Plan of Action	Achievements
To introduce Hons. in Physics, Chemistry and Education, PG in Geography, Bengali, History and Commerce; to recruit more faculty and non-teaching staff; to start NCC; to upgrade playground and gymnasium; to construct more buildings for class room and for other facilities; to complete computerisation of library; to organise seminars/conferences; to encourage publication of research articles by the faculty	Conducted programmes on Human Rights and Moral Values, quiz competition, debate, personal counselling regarding different problems of students, sports and games, playground upgradation; ICSSR Major Research Project, Ph. D. submission by two faculties, annual cultural programme, freshers' welcome, literary activities, Saraswati Puja, participation in Youth Parliament, Community upliftment programmes through NSS)

in referred journals; to publish	
e-journals by the college;	
computer training; personality	
development; to organise	
programmes on Human Rights,	
Moral Values, Anti Drug, Aids,	
Banking Activities, Computer	
Literacy; opening of Spoken	
English course; preparation for	
Mock Interview; workshop on	
New Education Policy;	
workshop on Evaluation	
System; Computer Awareness	
of Staff; workshop on efficient	
Office Management; workshop	
on application of new software;	
how to deal with the students	
for better management;	
counselling regarding the scope	
of employment; personal	
counselling regarding different	
problems of students;	
organising sports and games,	
annual cultural programme,	
Freshers' welcome, Literary	
activities, Saraswati Puja, Quiz	
competition, Debate;	
participation in Youth	
Parliament; Community	
upliftment programmes through	
NSS	

\* Attach the Academic Calendar of the year as Annexure.

2.15 Whether the AQAR was placed in statutory body Yes $$ No
Management $\checkmark$ SyndicateAny other body
Provide the details of the action taken
The following initiatives were taken: upgradation of playground, construction of buildings, introduction of NCC, encouragement for publication of research articles and participation in the seminars, full computerisation of library.

# **Criterion – I**

1.3

# **<u>1. Curricular Aspects</u>**

Level of the Programme	Number of existing Programmes	Number of programmes added during the year	Number of self-financing programmes	Number of value added / Career Oriented programmes
PhD	0	0	0	0
PG	0	0	0	0
UG	13	0	0	4
PG Diploma	0	0	0	0
Advanced Diploma	0	0	0	0
Diploma	0	0	0	0
Certificate	4	0	0	4
Others	1	0	1	0
Total	18	0	1	4
Interdisciplinary	0	0	0	0
Innovative	0	0	0	0

### 1.1 Details about Academic Programmes

# 1.2 (i) Flexibility of the Curriculum: CBCS/Core/Elective option / Open options (ii) Pattern of programmes:

	Pattern	Number of programmes	
	Semester	1	
	Trimester	0	
	Annual	13	
Feedback from stakeholders* ( <i>On all aspects</i> )	Alumni 🗸 Pare	nts $$ Employers $$ Students $$	
Mode of feedback :	Online Manua	al $\checkmark$ Co-operating schools (for PEI)	

\*Please provide an analysis of the feedback in the Annexure

1.4 Whether there is any revision/update of regulation or syllabi, if yes, mention their salient aspects.

YES. Being an affiliated college, there is hardly any autonomy to revise or update the syllabi. However, the college faculty who represent university academic bodies, such as BOS members have contributed actively to revise or update the syllabi. 1.5 Any new Department/Centre introduced during the year. If yes, give details.

NO

# **Criterion – II**

# 2. Teaching, Learning and Evaluation

2.1 Total No. of	Total	Asst. Professors	Associate Professors	Professors	Others
permanent faculty	19	16	2	0	1
					(Principal)

8

2.2 No. of permanent faculty with Ph.D.

2.3 No. of Faculty Positions Recruited (R) and Vacant (V)		sst. essors	Asso Profe		Profe	essors	Oth	ners	То	tal
during the year	R	V	R	V	R	V	R	V	R	V
	0	12	0	0	0	0	8	0	8	12

8

2

8

2.4 No. of Guest and Visiting faculty and Temporary faculty

2.5 Faculty participation in conferences and symposia:

No. of Faculty	International level	National level	State level
Attended	6	13	10
Presented papers	7	12	4
Resource Persons	0	2	0

2.6 Innovative processes adopted by the institution in Teaching and Learning:

The college plans and organizes the teaching-learning schedule by 1) preparing and displaying Academic Calendar and issuing to all the departments at the beginning of every academic year, 2) preparing teaching plan for every academic year, 3) preparing annual academic performance record, 4) conducting departmental meetings on distribution of syllabus, planning of tests, projects, field work and study tours etc. 5) by unitizing syllabus, 6) by conducting parent-teacher meeting

2.7 Total No. of actual teaching days

during this academic year

2.8 Examination/ Evaluation Reforms initiated by the Institution (for example: Open Book Examination, Bar Coding, Double Valuation, Photocopy, Online Multiple Choice Questions)



203

2.9 No. of faculty members involved in curriculum

02	02	02
----	----	----

restructuring/revision/syllabus development as member of Board of Study/Faculty/Curriculum Development workshop

2.10 Average percentage of attendance of students

76.4%
-------

2.11 Course/Programme wise distribution of pass percentage :

Title of the Programme	Total no. of students		Divi	sion		
Togramme	appeared	Distinction %	I %	II %	III %	Pass %
BA	159	Not Avaialable	NA	NA	NA	79.8
BSC	40	Not Avaialable	NA	NA	NA	100
BCOM	19	Not Avaialable	NA	NA	NA	57.89

2.12 How does IQAC Contribute/Monitor/Evaluate the Teaching & Learning processes:

A meeting of IQAC organized at the beginning of every academic year to discuss the following points:

- 1) Planning and implementation of teaching plan
- 2) Evaluation and improvement of subject-wise results of the university examinations
- 3) Improvement in sports and cultural activities
- 4) Promotion of the staff for research activities
- 5) Organization of seminars, conferences, lectures of eminent persons.
- 6) Different decisions are taken by relevant committees subject to the approval of the Governing Body. Periodical review is done by the IQAC and monitors accordingly to implement such decisions for the promotion of teaching and learning.

2.13 Initiatives undertaken towards faculty development

Faculty / Staff Development Programmes	Number of faculty benefitted
Refresher courses	1
UGC – Faculty Improvement Programme	0
HRD programmes	0
Orientation programmes	1
Faculty exchange programme	0
Staff training conducted by the university	0
Staff training conducted by other institutions	0
Summer / Winter schools, Workshops, etc.	0

Others	5 (Course Work for Ph.D)	

### 2.14 Details of Administrative and Technical staff

Category	Number of Permanent Employees	Number of Vacant Positions	Number of permanent positions filled during the Year	Number of positions filled temporarily
Administrative Staff	14	11	0	9
Technical Staff	4	3	0	1

# **Criterion – III**

# **3.** Research, Consultancy and Extension

3.1 Initiatives of the IQAC in Sensitizing/Promoting Research Climate in the institution

1) The IQAC requests the college to felicitate the staff for their extra ordinary achievements

2) The IQAC encourages the staff to submit research proposals for minor/major research projects to UGC and other academic funding agencies and request the college authority to grant study leave and duty leave to the staff as per their requirement.

3.2 Details regarding major projects

	Completed	Ongoing	Sanctioned	Submitted
Number	0	1	1	0
Outlay in Rs. Lakhs	0	600000	600000	0

### 3.3 Details regarding minor projects

	Completed	Ongoing	Sanctioned	Submitted
Number	1	0	0	1
Outlay in Rs. Lakhs	1,10000	0	0	1

### 3.4 Details on research publications

	International	National	Others
Peer Review Journals	2	3	0
Non-Peer Review Journals	7	12	0
e-Journals	0	0	0
Conference proceedings	0	0	0

### 3.5 Details on Impact factor of publications: Not available

Average

NA

NA

Range

h-index NA

Nos. in SCOPUS | NA

3.6 Research funds sanctioned and received from various funding agencies, industry and other organisations

Nature of the Project	Duration	Name of the	Total grant	Received
Nature of the Project	Year	funding Agency	sanctioned	

	2	ICCCD		~~~~~	555000			
Major projects	2	ICSSR UGC		500000	555000			
Minor Projects	1			110000	90500			
Interdisciplinary Projects	0	0		0	0			
Industry sponsored	0	0		0	0			
Projects sponsored by the University/ College	0	0		0	0			
Students research projects (other than compulsory by the University)	0	0		0	0			
Any other(Specify) Total	0 3	0 2		0 710000	0 645500			
3.7 No. of books published i) With ISBN No. X Chapters in Edited Books X ii) Without ISBN No. X 3.8 No. of University Departments receiving funds from UGC-SAP X CAS X DST-FIST X DPE X DBT Scheme/funds X 3.9 For colleges Autonomy X CPE X DBT Star Scheme X								
3.9 For colleges     Autonomy X     CPE X     DBT Star Scheme X       INSPIRE X     CE X     Any Other (specify)     State Govt. and UGC       3.10 Revenue generated through consultancy     X     X								
3.11 No. of conferences	Level	International	National	State	University	College		
	Number	0	1		0	0		
	Sponsoring agencies	0	UGC		0	0		
3.12 No. of faculty served as exper	ts, chairperson	is or resource p	ersons	33				
3.13 No. of collaborations	Internation	nal 0 Na	tional 0	ŀ	Any other	0		
3.14 No. of linkages created during	g this year	0						
3.15 Total budget for research for o	current year in	lakhs :						
From Funding agency 71000	0 From I	Management of	University	y/College	0			
Total 710000								

3.16 No. of patents received this year

Type of Patent		Number
National	Applied	0
Inational	Granted	0
International	Applied	0
	Granted	0
Communicational	Applied	0
Commercialised	Granted	0

0

3.17 No. of research awards/ recognitions received by faculty and research fellows Of the institute in the year

Total	International	National	State	University	Dist	College
0	0	0	0	0	0	0

3.18 No. of faculty from the Institution who are Ph. D. Guides	1
and students registered under them	0

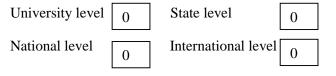
3.19 No. of Ph.D. awarded by faculty from the Institution

3.20 No. of Research scholars receiving the Fellowships (Newly enrolled + existing ones)

JRF 0	SRF 0	Project Fellows 0	Any other	0
3.21 No. of students Participate	d in NSS events:			

University level2State level0National level0International level0

3.22 No. of students participated in NCC events:



3.23 No. of Awards won in NSS:

University level	0	State level	0
National level	0	International level	0

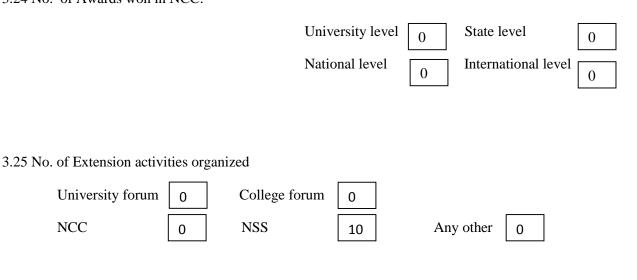
3.24 No. of Awards won in NCC:

University forum

NCC

0

0



3.26 Major Activities during the year in the sphere of extension activities and Institutional Social Responsibility

- This year two NSS units of the college selected two villages near the college and undertook • extension activities. The activities include repairing the kaccha road of the village, clearing the drainage system, making the villagers aware about some water-borne diseases.
- The institution bears the social responsibility in informal way by participating in various social functions.

# **Criterion – IV** 4. Infrastructure and Learning Resources

4.1 Details of increase in infrastructure facilities:

Existing	Newly created	Source of	Total
		Fund	
3.74	0	0	3.74 ACRE
ACRE			
17	1	UGC and	18
		STATE	
		GOVT.	
6	0	UGC,	6
		STATE	
		GOVT.,	
		COLLEGE	
		FUND	
0	0	0	0
	3.74 ACRE 17 6	3.74 ACRE         0           17         1           6         0	Fund3.740ACRE171171GOVT.6010UGC, STATE GOVT.6010UGC, STATE GOVT., COLLEGE FUND

No. of important equipments purchased	0	01	UGC	01
(1-0 lakh) during the current year.				
Value of the equipment purchased		1022948.00	UGC	1022948.00
during the year (Rs. in Lakhs)				
Others	0	0		0

4.2 Computerization of administration and library

Fully computerised administration and library partly computerised

### 4.3 Library services:

	Existing		Newly	added	Total	
	No.	Value	No.	Value	No.	Value
Text Books	23800	NA	1363		25163	
Reference Books			200			
e-Books	0	0	0	0	0	0
Journals						
e-Journals	0	0	0	0	0	0
Digital Database	0	0	0	0	0	0
CD & Video	0	0	0	0	0	0
Others (specify)	0	0	0	0	0	0

### 4.4 Technology up gradation (overall)

	Total Computers	Computer Labs	Internet	Browsing Centres	Computer Centres	Office	Depart- ments	Others
Existing	59	01	12	9	01	07	04	0
Added	6	00	02	13	00			0
Total	65	01	14	22	01	07	04	0

4.5 Computer, Internet access, training to teachers and students and any other programme for technology upgradation (Networking, e-Governance etc.)

Arranged one Programme

- 4.6 Amount spent on maintenance in lakhs :
  - i) ICT

114051.00

ii) Campus Infrastructure and facilities	1510080.0
iii) Equipments	285715.00
iv) Others	759123.00
Total :	2668969.00

# **Criterion – V** 5. Student Support and Progression

5.1 Contribution of IQAC in enhancing awareness about Student Support Services

The college prospectus includes the information regarding 1) the mission of the college, 2) the courses available, 3) the rules and regulations, 4) indoor and outdoor games facilities, 5) library facility, 6) list of staff, 7) grievance redressal cell, 8) student welfare schemes, 9) fee structure, etc. 10) In addition to informal interactions, the IQAC conducts formal interaction programmes with the staff.

5.2 Efforts made by the institution for tracking the progression

There are various committees through which the college regularly tracks student progression.

5.3 (a) Total Number of students	UG	PG	Ph. D.
	2644	0	0
(b) No. of students outside the state	2		
(1)		0	

(c) No. of international students



Others 0

	No	%	
Men	1881	71.14	Women

	Last Year						]	This Yea	ar		
General	SC	ST	OBC	Physically Challenged	Total	General	SC	ST	OBC	Physically Challenged	Total
1476	717	32	275	9	2509	1456	862	32	284	10	2644

No

763

%

28.86

Demand ratio 6:1 Dropout % 6%

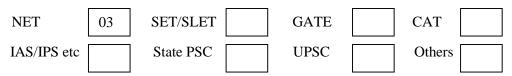
5.4 Details of student support mechanism for coaching for competitive examinations (If any)

Through Entry Level Coaching and Career Counselling Cell. Specially students from socially and economically weaker section are requested by the college to join the Entry Level Coaching Programme.

No. of students beneficiaries

No definite feedback

5.5 No. of students qualified in these examinations



5.6 Details of student counselling and career guidance

Admission of students in the college is made purely on the basis of merit. However, various counselling services including academic, personal, psycho-social are provided for the benefit of the students.

No. of students benefitted

About 2000

5.7 Details of campus placement

	Off Campus		
Number of Organizations Visited	Number of Students Participated	Number of Students Placed	Number of Students Placed
Nil	Nil	Nil	02

### 5.8 Details of gender sensitization programmes

No formal programmes have been arranged but through NSS and Women's Studies (COP) some classes and talks have been organised.

### 5.9 Students Activities


5.9.1 No. of students participated in Sports, Games and other events

	State/ University level	23	National level	9	International level	0
	No. of students participa	uted in cu	ltural events			
	State/ University level	11	National level	0	International level	0
5.9.2	No. of medals /awards v	von by st	udents in Sports,	Games and	d other events	
Sports:	State/ University level	0	National level	9	International level	0
Cultural	l: State/ University level	0	National level	0	International level	0

5.10 Scholarships and Financial Support

	Number of students	Amount
Financial support from institution	191	76755.00
Financial support from government	All SC, ST, OBC and Minority Students	Not available
Financial support from other sources	Some meritorious students and Bidi Shramik	Not available
Number of students who received International/ National recognitions	0	0

#### 5.11 Student organised / initiatives



5.12 No. of social initiatives undertaken by the students

5.13 Major grievances of students (if any) redressed: 1) Upgradation of playground, 2) pure drinking water, 3) betterment of the canteen.

# Criterion – VI 6. Governance, Leadership and Management

6.1 State the Vision and Mission of the institution

Our Vision: To carry the light of Higher Education within the Reach of all and to Empower the Marginal People to be the Part of National Development as Embedded in Logo of the College

Our Mission:

- To Impart Sound and Meaningful Higher Education to the Students
- To Expand the Facility of Higher Education to all Elligible Students of the Society
- To help them Achieve Successful Professional Career
- To Expand the Horizon of Education through Introduction of New Subjects Based
- To Promote and encourage the achievement and to work for advancement of the knowledge of different subjects on the demand of society.
- To empower the student to be self-reliant and to achieve excellence so that they can derive the benefit of national development.
- To help them to become ideal and responsible citizens of the country.
- To produce intellectually sound, morally upright socially concerned students to be of service to the nation.
- To help the aged sick and needy teachers, students and employees.

### 6.2 Does the Institution has a management Information System

### Yes

The Governing Body puts forth the plans and policies suggested by its members in the meetings. The best possible outputs are planned and recommended for further action through the Principal and Heads of Departments. After the completion of the plan the Principal submits his reports to the Governing Body.

6.3 Quality improvement strategies adopted by the institution for each of the following:

6.3.1 Curriculum Development

Being the affiliated college of a University, the institution has hardly any scope of curriculum development. However, the BOS members directly and other teachers indirectly do contribute in curriculum development.

### 6.3.2 Teaching and Learning

Building up of infrastructure, appointment of more teachers, purchase of books, encouraging teachers to attend seminars and workshops, submit major/minor research projects, acquiring higher degrees.

### 6.3.3 Examination and Evaluation

Conducted by the Affiliating University and some reforms have been initiated internally. Class Test, Surprise Test and Unit Test are taken regularly.

### 6.3.4 Research and Development

The college encourages the faculty members to attend seminars and workshops, submit major/minor research projects, acquiring higher degrees. Majority of the teachers are involved regularly in research and seminar/conferences.

### 6.3.5 Library, ICT and physical infrastructure / instrumentation

The college regularly purchases book, computers, instruments for physical education and science labs for the benefit of the students. The college also subscribed the BSNL Broadband connection with wifi facility along with VPNN connection.

### 6.3.6 Human Resource Management

As per the guidance of the Governing Body of the college, the Principal has the responsibility of Human Resource Management. The existing State Govt. and UGC norms are followed in this respect.

### 6.3.7 Faculty and Staff recruitment

The college authority made regular requisition to the Government for the appointment of permanent teachers. To solve the immediate problem of shortage of teachers and staff the college recruits Guest Lecturers and staff on purely temporary basis. Permanent faculty is recruited centrally by the West Bengal College Service Commission and permanent non-teaching staff is recruited by the College Governing Body.

### 6.3.8 Industry Interaction / Collaboration

The BBA Department regularly interacts with the industries and firms and the industries/firms cooperate in this respect.

### 6.3.9 Admission of Students

Transparent Admission process, based on merit and reservation policies of the Government. Admission rules and process are widely circulated through notices, flex and college website. To attract the students of BBA, special advertisement campaign is undertaken in the district.

### 6.4 Welfare schemes for

Teaching	1
Non teaching	1
Students	4+4 (Govt)

6.5 Total corpus fund generated	0.00			
6.6 Whether annual financial audit has been	en done	Yes 🗸	No	

### 6.7 Whether Academic and Administrative Audit (AAA) has been done?

Audit Type	External		Inte	rnal
	Yes/No	Agency	Yes/No	Authority
Academic	YES	NORTH BENGAL UNIVERSIT Y and STATE GOVT.	YES	Governing Body and IQAC
Administrative	YES	NORTH BENGAL UNIVERSIT Y and STATE GOVT.	YES	Governing Body

6.8 Does the University/ Autonomous College declares results within 30 days?

For UG Programmes	Yes No 🗸
For PG Programmes	Yes No 🔨

6.9 What efforts are made by the University/ Autonomous College for Examination Reforms?

Regular reform measures are taken by the affiliating University as and when situation demands

6.10 What efforts are made by the University to promote autonomy in the affiliated/constituent colleges?

No such efforts have been taken by the affiliating University.

### 6.11 Activities and support from the Alumni Association

Regular contact between the college and the alumni is maintained. The association extends full support whenever the college needs. They take part in all co-curricular activities undertaken by the College or the Students' Union

6.12 Activities and support from the Parent – Teacher Association

Suggestions come out from Parent-Teacher meetings are implemented as far as possible. Parents take interest in inspiring teaching-learning environment of the college.

6.13 Development programmes for support staff

The support staff is benefitted from the existing college co-operative society. All staff including the members of the Governing Body of the college physically and financially share the responsibility in need of any staff.

6.14 Initiatives taken by the institution to make the campus eco-friendly

The college takes initiative for plantation and upgradation of the playground. The college garden is well maintained. Special emphasis is given by the authority on cleanliness and sweeping of the college campus. College NSS Unit and the Students' Union are also very much active in maintaining the college campus eco-friendly.

# **Criterion – VII**

## 7. Innovations and Best Practices

7.1 Innovations introduced during this academic year which have created a positive impact on the functioning of the institution. Give details.

The following innovations have been introduced during this academic year: 1. Internet facilities through VPNN, 2. Xerox facilities, 3. Academic audit initiated by the Governing Body.

7.2 Provide the Action Taken Report (ATR) based on the plan of action decided upon at the beginning of the year

The following are some of the remarkable action taken during this year: 1. Conducted programmes on Human Rights and Moral Values, 2. Playground upgradation, 3. ICSSR Major Research Project, 4. Ph. D. submission by two faculties, 5. Participation in Youth Parliament, 6. Community upliftment programmes through NSS

7.3 Give two Best Practices of the institution (please see the format in the NAAC Self-study Manuals)

Two best practices of the institution are 1. Provision of free studentship for approximately 20% of the regular students and 2. Except university examination, one test examination and one unit test in addition to periodical class test and surprise test have been conducted by the college.

\*Provide the details in annexure (annexure need to be numbered as i, ii,iii)

7.4 Contribution to environmental awareness / protection

Environmental awareness and protection were made through regular activities and special camps of the NSS and also through the college administration in collaboration with the students. Greenery of the college campus is maintained and protected by the college community as a whole. During the year some saplings are planted.

7.5 Whether environmental audit was conducted?



7.6 Any other relevant information the institution wishes to add. (for example SWOT Analysis)

Our college is the only college in the district where there are Arts, Science, Commerce and Management Course are offered to the students. Demand ratio is 1: 4.5. Supporting administration, dedicated teaching and non-teaching staff, strong sense of belongingness by all the members of the college, enough scope for development and upgradation in every sphere related to teaching-learning and other activities make strong point for the college.

The first NAAC accreditation has helped us a great deal in developing all round upliftment of the college.

Teacher-student ratio is our weakness at present. But in future we will be able to improve the condition. Some reformative measures in teaching-learning process and governance also have to be initiated for future improvement of our college. Our ultimate aim is to make the college the Centre for Excellence and achieve autonomy.

### 8. Plans of institution for next year

Plans chalked out for next year are 1. Recruitment of more faculty and non-teaching staff,
2. To start NCC, 3. To construct more buildings for class room, 4. To complete computerisation of library, 5. To organise seminars/conferences, 6. To encourage publication of research articles by the faculty in referred journals, 7. To publish e-journals by the college, 8. To organise anti-drug campaigns, 9. Literary activities, 10. Participation in Youth Parliament, 11. Community upliftmnt programmes through NSS.

Name Dr. Dipankar Basu

Name Dr. Pankaj Kumar Debnath

Signature of the Coordinator, IQAC

Signature of the Chairperson, IQAC

\*\*\*